# LEDone®

Date:	Location:
Product:	Project:

\_\_\_\_Catalog #:

Quantity:

## **LED LOC-FGHB High Bay Series**



#### FEATURES

- IP69K rated
- Corrosion resistant
- Optional microwave sensor can be installed in the middle of the lens
- Safety cable included
- Easy installation and maintenance
- 50,000 hours lifetime

#### SUITABLE APPLICATIONS

- Chemical plants
- Steel manufacturing plants
- Logistics warehouses
- Breweries
- Food processing spaces
- Pharmaceutical Factories
- Farm / Animal Buildings
- Car Washes
- Fresh Shops
- Supermarkets

#### NSF Model Numbers:

- LOC-FGHB-100W50K-DLV
- LOC-FGHB-150W50K-DLV
- LOC-FGHB-200W50K-DLV

#### **CONSTRUCTION:**

Die-cast aluminum housing. Clear tempered glass lens.

#### **OPTICAL SYSTEM:**

Philips LED chips. 115° beam angle option.

#### WARRANTY:

5-year limited warranty. Actual performance may differ as a result of end-user environment and application.

#### ELECTRICAL:

Available as 100-277V input.

-40°C to 45°C, -40°F to 113°F

120-347V or 277-480V special order options.

-40°C to 70°C, -40°F to 158°F special order option.

#### **INSTALLATION & MOUNTING:**

O-hook or pendant mount.

#### DIMMING:

0-10V dimming



MODEL NUMBER – 5,000K	WATTAGE	LUMENS	EFFICACY	CRI	POWER FACTOR	THD
LOC-FGHB-100W50K-DLV-[MS,NS]B	100W	14,600LM	146LM/W	80	0.9	15%
LOC-FGHB-150W50K-DLV-[MS,NS]B	150W	21,900LM	146LM/W	80	0.9	15%
LOC-FGHB-200W50K-DLV-[MS,NS]B	200W	29,200LM	146LM/W	80	0.9	15%

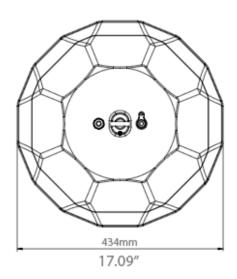
Note: If you would like to add a motion sensor, please inform your sales representative at the time of placing an order.

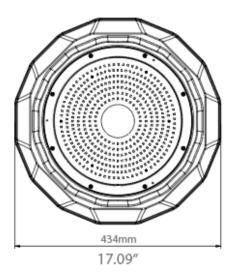
## LED LOC-FGHB High Bay Series

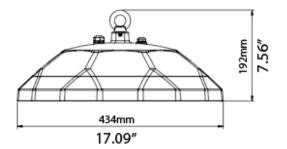
## LEDone®

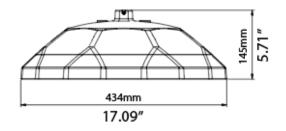
Series	Wattage	CCT Options	Controls	Voltage Options	Optional	Efficacy
LOC-FGHB	100W 150W 200W	5,000K	D = 0-10V Dimming	LV = 120-347VAC HV = 277-480VAC	MS - Motion Sensor NS – No Sensor	B = 150lm/w

# **MEASUREMENTS**







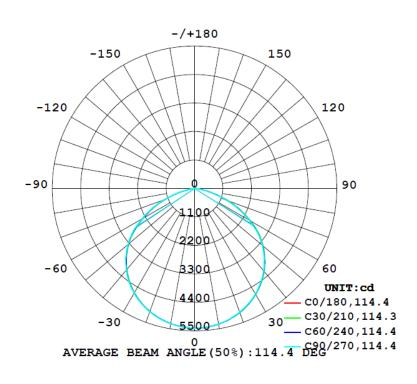


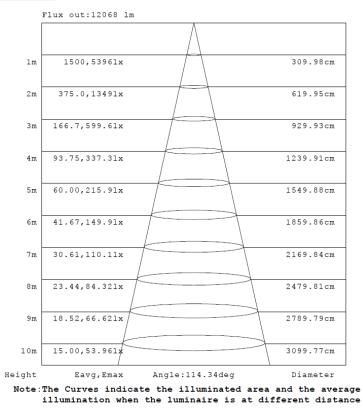
MODEL	QUANTITY	WEIGHT	UPC CODE
LOC-FGHB-100W50K-DLV-[MS,NS]B	1	13.2 lbs	00810050940603
LOC-FGHB-150W50K-DLV-[MS,NS]B	1	13.2 lbs	00810050940610
LOC-FGHB-200W50K-DLV-[MS,NS]B	1	16.5 lbs	00810050940627

# **PHOTOMETRIC DATA**

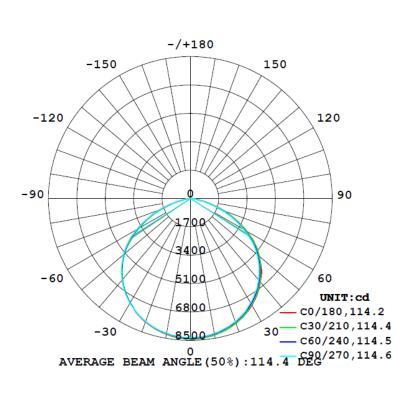
### LEDone®







150W

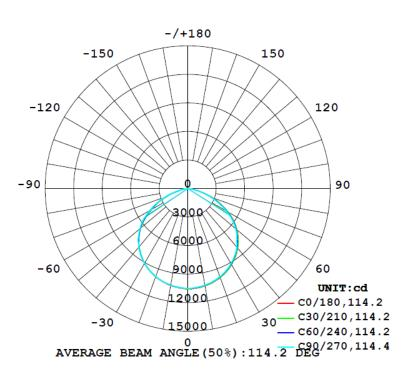



Flux out:18655 lm 2319,84201x 308.47cm 1m 579.7,21051x 2 m 616.94cm 257.6,935.61x 925.41cm Зm 4m 144.9,526.21x 1233.88cm 92.74,336.81x 1542.35cm 5m 64.41,233.91x 1850.82cm бm 47.32,171.81x 2159.29cm 7m 36.23,131.61x 8 m 2467.76cm 28.62.104.01x 2776.23cm 9m 10m 23.19,84.201 3084.69cm Height Eavg,Emax Angle:114.08deg Diameter Note: The Curves indicate the illuminated area and the average

illumination when the luminaire is at different distance.

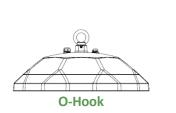
# **PHOTOMETRIC DATA**

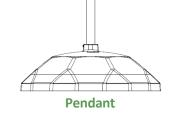
## LEDone®





# **MOUNTING OPTIONS**











Integrated Microwave Sensor

Remote Control LOC-GDHB

Emergency Driver LOC-HBEMDR-25WHV

Phone: (844) LEDONE6 | Fax: 1-510-217-9461 | Web: www.ledonecorp.com